

10 IN. OSCILLATING TABLE FAN

OWNER'S MANUAL Model # FTM-25



PLEASE READ AND SAVE THESE INSTRUCTIONS

10 IN. OSCILLATING TABLE FAN

Thank you for choosing a Soleus Air fan. This owner's manual will provide you with valuable information necessary for the proper care and maintenance of your new product. Please take a few moments to thoroughly read the instructions and familiarize yourself with all the operational aspects of your new fan.

For your own records, please attach a copy of your sales receipt to this manual. Also, write the store name/location, date purchased, and serial number below:

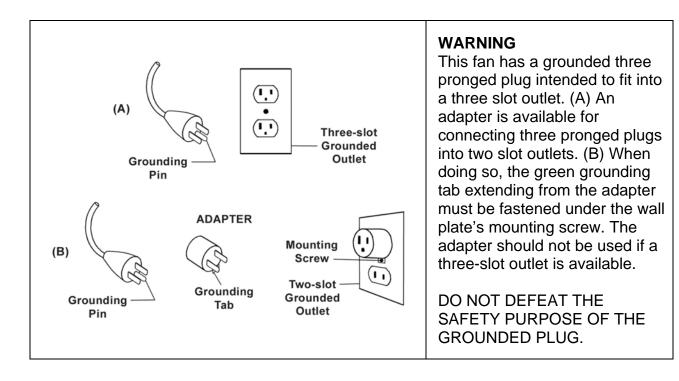
Store Name:	
Location:	
Date Purchased:	
Serial Number (located on back of unit):	

WARNINGS

When using this electric unit, basic safety precautions should always be followed to reduce the risk of fire, electric shock and personal injury, including the following:

- 1) Read all instructions before using this unit.
- 2) Confirm that the voltage of the fan corresponds to the main voltage.
- 3) Never insert your fingers, pencils, or other objects through the fan grille during operation.
- 4) The fan should be used on a stable and level surface. Do not operate without the grille being properly in place.
- 5) Do not expose the fan to excessive heat or humidity. This could cause damage to the electrical components.
- 6) Do not immerse in any type of liquid. Do not use near water.
- 7) The fan should be kept out of the reach of children. Close supervision is necessary when the fan is used by or near children or disabled people.
- 8) Do not operate this or any appliance with a damaged cord, if the unit malfunctions or if it has been dropped or damaged in any manner. Connect to properly polarized outlets only.
- 9) Do not run the cord over carpeting or other heat insulators. Do not cover the cord. Keep the cord away from high traffic areas, and do not submerge in water.

- 10) We do not recommend the use of an extension cord. It could overheat and cause a fire hazard.
- 11) Unplug the fan before cleaning or making repairs. NOTE: If for any reason this unit requires service, return appliance to manufacturer or a similarly qualified service agent to ensure safety.
- 12) To reduce the risk of fire or electric shock, do not use this fan with any solidstate speed control device.
- 13) To disconnect, grip plug and pull from wall outlet. Never pull on the cord to unplug.




14) For indoor use only.

Technical Specifications

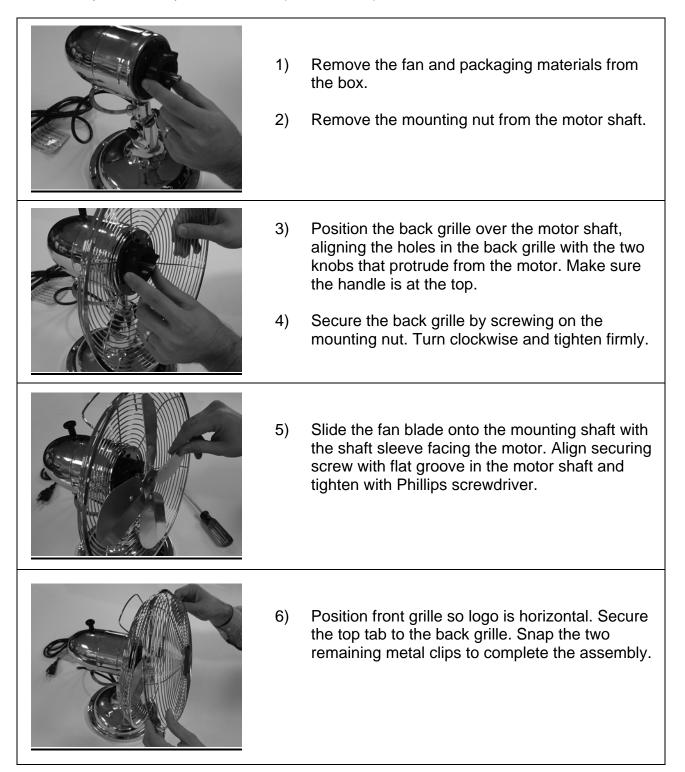
Voltage Rating	120V, 60Hz
Power Consumption	26W
Unit Size	11.5 in. (W) x 8.5 in. (D) x 15.5 in. (H)
Unit Weight	5.7 lbs

Product Diagram



Assembly Instructions

Estimated assembly time: Approximately 5 minutes Tools required: Phillips screwdriver (not included)



Operating Instructions

- 1) Set the fan on a stable, level surface.
- 2) Confirm that the Speed Control Lever is set to "O" (off). Plug the cord into a standard outlet.
- Adjust to the desired speed setting:
 O: Off
 I: Low Speed
 II: Medium Speed

III: High Speed

- 4) The fan can operate in oscillation or stationary mode. Press the Oscillation Knob down to activate the oscillating mode. To stop oscillation, pull control knob up.
- 5) To adjust the tilt of the fan head, loosen the Adjustable Tilt Knob and adjust to the desired angle. Tighten knob.
- 6) Unplug the fan when not in use.

Maintenance

- 1) Set the switch to off and unplug the unit.
- 2) Clean using a damp cloth and a mild detergent, if necessary. Make certain all detergent residue is removed.
- 3) Never use abrasive cleaning agents or solvents. This may cause damage or deterioration to the surface of the unit.
- 4) Do not immerse the fan in any form of liquid. Do not allow water to drip on or into the fan motor housing.

Storage

When not in use, store the fan in a cool, dry location. To prevent dust and dirt build-up, use the old packaging to repack the unit.

Troubleshooting

If the fan will not operate:

- 1) Confirm that the fan switch is not in the off position.
- 2) Make sure the electricity to the main fuse is working. For troubleshooting assistance, contact customer service at (888) 876-5387.

Printed in China

WARRANTY

One Year Limited Warranty

Soleus International Inc. warrants the accompanying Soleus Air FTM-25 to be free from defects in material and workmanship for the applications specified in its operation instruction for a period of ONE (1) year from the date of original retail purchase in the United States or Canada.

If the unit exhibits a defect in normal use, Soleus International, Inc. will, at its option, either repair or replace it, free of charge within a reasonable time after the unit is returned during the warranty period.

As a condition to any warranty service obligation, the consumer must present this Warranty Certificate along with a copy of the original purchase invoice.

This Warranty Does Not Cover

- 1) Damage, accidental or otherwise, to the unit while in the possession of a consumer not caused by a defect in material or workmanship.
- 2) Damage caused by consumer misuse, tampering, or failure to follow the care and special handling provisions in the instructions.
- 3) Damage to the finish of the case, or other appearance parts caused by wear.
- 4) Damage caused by repairs or alterations of the unit by anyone other than those authorized by Soleus International Inc.
- 5) Freight and Insurance cost for the warranty service.

ALL WARRANTIES, INCLUDING ANY IMPLIED WARRANTY OF MERCHANTABILITY ARE LIMITED TO A ONE-YEAR DURATION OF THIS EXPRESS LIMITED WARRANTY. **SOLEUS INTERNATIONAL, INC.** DISCLAIMS ANY LIABILITY FOR CONSEQUENTIAL OR INCIDENTAL DAMAGES AND IN NO EVENT SHALL SOLEUS INTERNATIONAL INC'S LIABILITY EXCEED THE RETAIL VALUE OF THE UNIT FOR BREACH OF ANY WRITTEN OR IMPLIED WARRANTY WITH RESPECT TO THIS UNIT.

As some states do not allow the limitation or exclusion of incidental or consequential damages, or do not allow limitation on implied warranties, the above limitations and exclusions may not apply to you. This warranty gives you specific legal rights, and you may also have other rights that vary from state to state.

For Warranty, Technical Support, Customer Service, Missing or Defective Parts, before returning to your retailer, please call (888) 876-5387.

Or Write To: Soleus International Inc. 9451 Telstar Ave. El Monte, CA 91731 USA www.soleusair.com